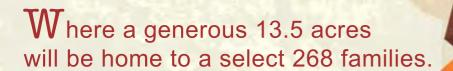


Native to Asia, specifically China, India and the Pacific islands where the plant, and the flower, was an integral part of the culture: China has a city named after it; in Hawaii the Ma'o hau hele was strung into leis and presented to visiting diginitaries; in India, the red Hibiscus is reputed to be favoured by the goddess Kali who bestows special blessing to those offering it to her; its traditional medicinal properties are now upheld by modern research.

Adopted and teken home by ardent enthusiasts, the Hibiscus has adapted comfortably to different environments. It now blooms all over the world, in over 10,000 varieties, in the most amazing range of colours . . .

The perfect fusion of beauty, functionality and human desire.






HIBISCUS

On a well chosen plot situated in the heart of the planned development of Sector 50, Gurgaon the quiet grace of the Hibiscus is totally in tune with the surrounding natural beauty.



Articulating a way of life that truly inspires



The site has direct access from NH 8 and also from the proposed expressway that will link the scenic little town of Sohna to Gurgaon. Sector 48, with its well-equipped and exclusive sports complex and the meticulously planned Medicity, is a stone's throw away. Fortis' speciality hospital is also coming up in the vicinity.





Luxurious living executed to spectacular effect

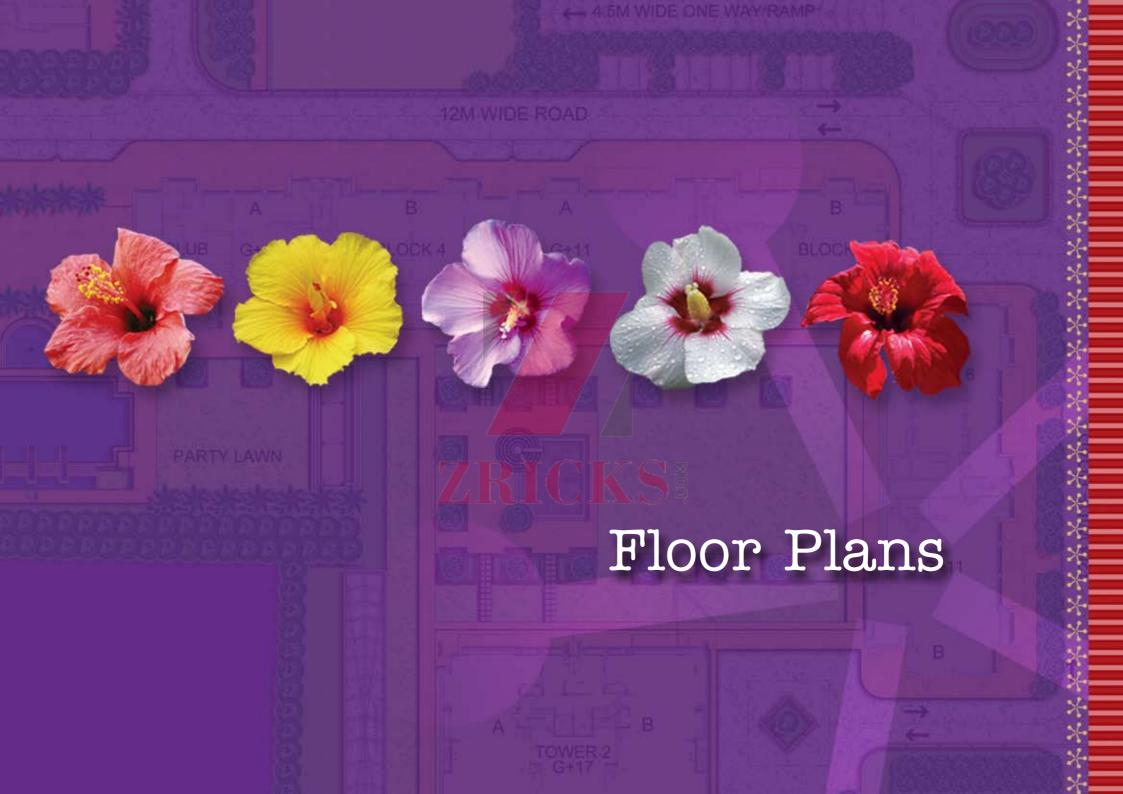


Paul Friedberg, The Hibiscus is

An inspired fusion of traditional, climatically suitable architecture and contemporary technology, The Hibiscus is the result of years of experience and extensive research in architectural and cultural traditions. Expectedly, it is equipped with every modern facility while the Intelligent System Planning addresses specific indigenous requirements.

It offers the home owner a truly livable space.









TOWERS >

3 Bedrooms + Study (3670-3860 sq ft approx.)

Even Floors





TOWERS

3 Bedrooms + Study (3670-3860 sq ft approx.)

Odd Floors














Block 1-6

4 Bedrooms
(4300-4400 sq ft approx.)
Even Floors













Block 1-6

Block
4 Bedroo
(4300-44
approx.) 4 Bedrooms (4300-4400 sq ft **Odd Floors**





Block 7

4 Bedrooms + **Family Room**

(5260 sq ft approx.)

Even Floors






Block 7

4 Bedrooms + **Family Room**

(5260 sq ft approx.)

Odd Floors













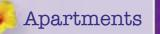
Block 8-9

4 Bedrooms + Family Room

(4800 sq ft approx.)

Even Floors













Block 8-9

4 Bedrooms + Family Room (4800 sq ft approx.)

Odd Floors





PENTHOUSES \ **Towers**

(9000 sq ft approx.)

Penthouse 1





PENTHOUSES | **Towers**

(9000 sq ft approx.)

Penthouse 2









Lower Level



All layouts are tentative and subject to change











Block 1-6

(12000 sq ft approx.)

Upper Level













PENTHOUSES

Block 1-6

(12000 sq ft approx.)

Terrace Level















PENTHOUSES \

Block 8-9

(13000 sq ft approx.)

Lower Level













Block 8-9

Upper Level













Block 8-9

(13000 sq ft approx.)

Terrace Level





(6500 sq ft approx.)

Lower Level





(6500 sq ft approx.)

Upper Level





(6500 sq ft approx.)

Terrace Level





Basement





Lower Level













Upper Level





Terrace Level



Specifications

| SPACE | FLOORING | SKIRTING | WALLS | CEILING | FIXTURES | OPENINGS |
|-------------------------|--|------------------------------------|---|-----------------------------|--|---|
| LIVING | Superior Quality Italian Marble | As Per Room Flooring | Acrylic Emulsion Paint | Acrylic Emulsion | | External Frame- Aluminium anodized shutter frame, Aluminium anodized sliding casement glass internal frame-hard wood frame polished moulding on one side of shutter Veneered Door with door locks, decorative brass handles, magic eye, security chain, door bumper, etc. Moulded Polished Skin Doors teak for internal doors with mortise lever locks, face plates, door stopper, door bumper, required number of hinges, etc. Aluminium Glass Doors, float glass min. 5mm thick, etched or bevelled, floor spring, floor lock, door stopper, door bumper, door seals etc. decorative handles |
| DINING | Superior Quality Italian Marble | As Per Room Flooring | Acrylic Emulsion Paint | Acrylic Emulsion | | |
| LOBBY | Superior Quality Italian Marble | As Per Room Flooring | Acrylic Emulsion Paint | Acrylic Emulsion | | |
| BEDROOM | Laminated Wooden Flooring | As Per Room Flooring | Acrylic Emulsion Paint | Acrylic Emulsion | | |
| MASTER BEDROOM | Laminated Wooden Flooring | As Per Room Flooring | Acrylic Emulsion Paint | Acrylic Emulsion | | |
| KITCHEN | Superior Quality Anti-skid Vitrified Tiles | Granite Skirting | Acrylic Emulsion Paint Superior Quality Tiles Dado over Counter and Floor | Acrylic Emulsion | Granite Counter Tops with Stainless Steel Sink | |
| DOMESTIC HELP ROOM | Ceramic Tiles | As Per Room Flooring | OBD on Plastered Ceiling | OBD on Plastered Ceiling | | |
| TOILET | Superior Quality Anti-skid Ceramic Tiles | Ceramic Tiles | Superior Quality Ceramic Tiles/Acrylic Emulsion Paint on Plastered Surface | Acrylic Emulsion | Granite Counter Tops with single hole hot and cold Mixer and below Counter Wash Basin and Wall Hung WC in Pastel Shade (Superior Quality Fixtures) | |
| MASTER TOILET | Superior Quality Italian Marble | Superior Quality Italian Marble | Superior Quality Ceramic Tiles/Acrylic Emulsion Paint on Plastered Surface | Acrylic Emulsion | Granite Counter Tops with single hole hot and cold Mixer and below Counter Wash Basin and Wall Hung WC in Pastel Shade (Superior Quality Fixtures) | |
| DOMESTIC HELP TOILET | Ceramic Tiles | Ceramic Tiles | Ceramic Tiles | | Wall Hung White WC | as per design, shaft doors in flush shutters |
| BALCONY | Ceramic Tiles | Ceramic Tiles | | | | |
| TERRACE | Ceramic Tiles | Ceramic Tiles | | | | |
| DRESS | AS PER ROOM FLOORS | As Per Room Flooring | Acrylic Emulsion Paint | Acrylic Emulsion | | |

Specifications

GROUND ELEVATOR LOBBY

| SPACE | FLOORING | SKIRTING | WALLS | CEILING | OTHERS |
|-------|---|----------|---|---|--|
| | Combination of Mirror Polished Granite | | Combination of Mirror Polished Granite in Lift Fascia, Jambs & Bands, Sandstone Cladding | Plastered Ceiling/False Ceiling with Acrylic Emulsion | Mail Boxes, Intercom Panels, Security Desk, Address Board, etc. as per design Ambient Lobby Lighting, Concealed Wall Washing, Decorative Lighting Compact Fluorescent Lights |

TYPICAL ELEVATOR LOBBY

| SPACE | FLOORING | SKIRTING | WALLS | CEILING | OTHERS |
|-------|---|----------|--|---|--|
| | Combination of Mirror Polished Granite | | Combination of Mirror Polished Granite in Jamb, Bands, Cladding etc. & Plaster & Oil Bound Distemper | Plastered Ceiling/False Ceiling with Acrylic Emulsion | Main Staircase & Fire Escape Stairs Ground & First Floors to match Lobby Flooring, Balcony in Rough Kota Stone |

EXTERIORS

| WALLS | Stone cladding upto first floor level for all buildings, balance in textured paint finish |
|-----------|--|
| DRIVEWAY | Granite finish roads |
| LANDSCAPE | Rich landscape with trellises, water bodies, stone seats, games courts, walkways screen walls etc. |
| OTHERS | Stone accents and comice, mouldings, etc. |
| STRUCTURE | |

STRUCTURE

| BASEMENT | One at an approx. grid of 5.5m X 5.5m, waterproof plaster for retaining walls. pre-construction anti-termite treatment to be done by approved agency as per specs |
|--------------------------|--|
| SUPERSTRUCTURE BALCONIES | RCC framed column beam structure. basement roof beyond building footprint to take load of Fire Tender (max. 45 tons) and extensive landscape work. Landscape filling above basement to be approx. 600 in plantation areas, and 1200 at tree locations. Heavy polymeric felt membrane type waterproofing with adequate drainage Cantilevered balconies with tapecrete waterproofing around khurra, ceramic tiles in balcony and terraces to be in ceramic tiles |
| EXTERNAL OPENINGS | Lintel level of majority of windows extends upto the bottom of peripheral beam |
| KITCHENS & TOILETS | Sunken slab with waterproofing/pipes below slab with false ceiling below |
| | Earthquake resistant structure |

WALL CONSTRUCTION

| EXTERNAL WALLS | 230 mm thick brick wall |
|---------------------|---|
| INTERNAL PARTITIONS | 115 mm thick brick wall |
| OPENINGS | Maximum use of large opening on external façade |
| OTHERS | Concrete copings on sills. roof parapet copings in exposed concrete |

ROOF

Brick bat koba, ceramic tiles in visible and usable terraces



LOCATION MAP

Not to Scale





CORPORATE OFFICE

4th Floor, The Plaza, M.G. Road, Gurgaon - 122002, Haryana

Phone: +91-124-4335100 **Mobile:** +91 98991 11356

Email: mail@thehibiscusindia.com **Website:** thehibiscusindia.com

PROJECT OFFICE

The Hibiscus, SS Group, Hibiscus Avenue, Sector - 50, Near Mayfield Garden, Gurgaon - 122018, Haryana

Mobile: +91 99998 87996