


JMD Gardens, Sector-33, Sohna Road, Gurgaon

## **Cuddle up... Throttle up...**


Living in a garden like ambience and style is everyone's dream. Far away from the hustle of city life and amidst the rustle of boutique styling. JMD Gardens is one fine example of architectural expertise, built on premium specifications located strategically and designed for lifelong celebrations.





## Deck it up, live it up...

Lifestyle will be like a brand new canvas of colorful energies framed in priceless confines of 3, 4 bedroom apartment and deluxe penthouse, Space, balconies, comfort zones, leisure areas, lounging interludes, healthy prescriptions and rejuvenating routines... JMD Gardens have the right potion of intoxication life you have always dreamt of.



which you are a proud member.

### **FEATURES:-**

### LIFT:-

High-speed automatic
 Lifts serving every floor

### **CAR PARKING:-**

Provision for covered/open
 Parking and visitor parking

### **GENERATOR:**

Power back-up for common and essential areas

#### **COMMUNICATION:-**

Cable TV and Intercom System

### **SAFETY AND SECURITY:-**

- State-of-fire fighting equipment and extinguishers
- Top of the line security measures

### **MAINTENANCE FACILITIES:-**

- In-house plumber and electrician round the clock,
- Centralized payment of electricity and telephone
- Landscaped Gardens and Water Bodies

#### **PLAY ZONES:-**

- Lawn Tennis / Basket
- Children's Play Area

### **CLUB HOUSE:-**

- Air-Conditioned interiors
- Swimming Pool, Library
- Chess & Card Room
- Gymnasium

## **TOWER LAYOUT:-**





THREE BED ROOM TYPICAL FLOOR PLAN

SUPER AREA = 1875 sqft



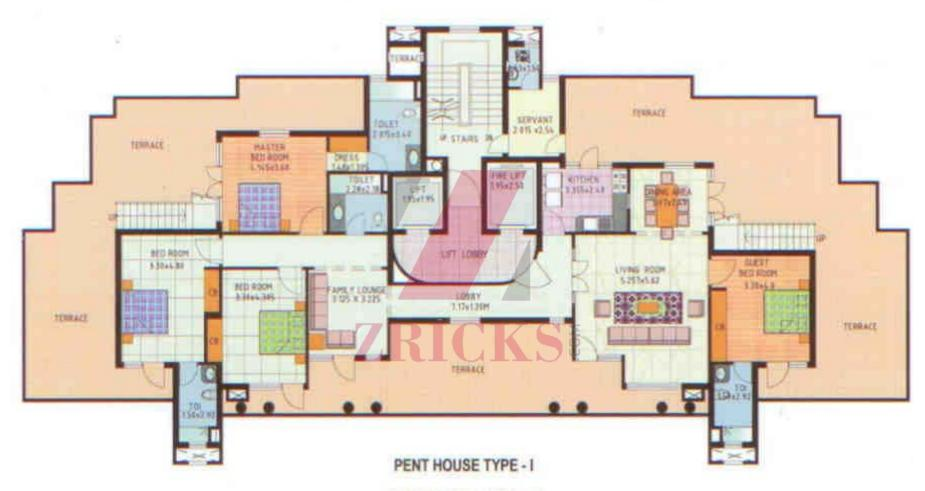
THREE BED STUDY TYPICAL FLOOR PLAN

SUPER AREA = 2020 sqft



FOUR BED TYPICAL FLOOR PLAN

SUPER AREA = 2315 sqft



SUPER AREA = 4328 sqft



PENT HOUSE TYPE -II

SUPER AREA = 4683 sqft



### PENT HOUSE TYPE -III

SUPER AREA = 5324 sqft

# **SPECIFICATIONS:-**

WALL FININSH INTERNAL Acrylic emulsion paint on POP base	
EXTERNAL Water-resistant textured paints.	
FLOORING LIVING/DINING Vitrified Tiles	
BEDROOMS Laminated wooden flooring in Master Bedroom / Vitrified Tiles in other bedrooms.	
Thes in other betrooms.	
WOOD WORK Master bedroom will have cupboard	
KITCHEN FLOORINGS Ceramic Tiles/Granite	- 51
DADO Ceramic Tiles upto 5ft. height above floor level.	
PLATFORM Working platform top in granite with single bowl with drain board stainless steel sink.	
TOILETS FLOORING Ceramic Tiles	
DADO Ceramic Tiles upto 7 ft. height	
FITTINGS Chrome plated brass heavy-duty washroom fixtures.	
Granite counter fro wash basin.  Colored chinaware fixtures.	
Colore chilarete	
DOORS Seasoned Hardwood frames with European style	
moulded skin door shutters.	
WINDOWS European style UPVC windows with glass pane.	
ELECTRICALS   All copper Electrical wiring in concealed conduits.	
■ Provision for adequate light & power points.	
■ Telephone & TV outlets in all the bedrooms and living re ■ Moulded Plastic switches with proactive MCB's	oom.
Mounded Plastic switches with proactive MCB's	
STAIRCASE Green Stone with railing	
COMMUNICATION Intercome Service	
POWER BACK UP 100% for common areas	
■ 6.25 KVA Power Back up for each flat	

