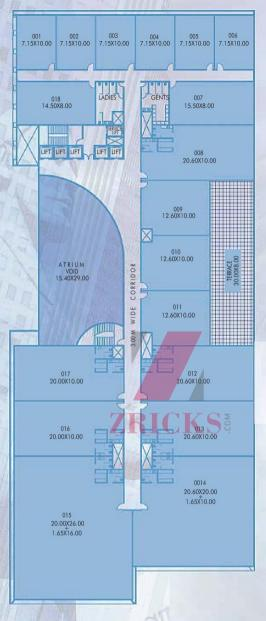


FIRST

1



ТАШЕВ

DIMENSIONS IN METERS UNLESS SPECIFIED

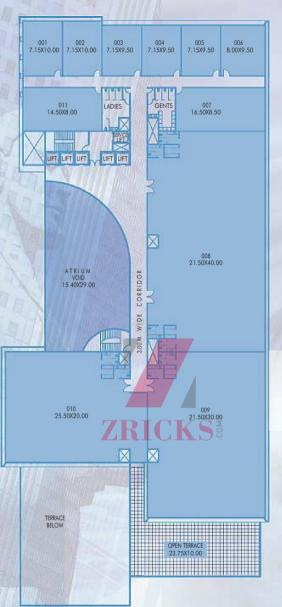
OFFICE	COVERED Area (Sq. Ft.)	SUPER AREA (Sq. Ft.)	PLC	OFFICE	COVERED Area (Sq. Ft.)	SUPER AREA (Sq. Ft.)	PLC
001	775	1,174	5%	011	1,356	2,055	109
002	775	1,174		012	2,153	3,075	10%
003	775	1,174		013	2,153	3,075	
004	775	1,174		014	4,521	6,279	
005	775	1,174					
006	775	1,174		015	5,813	8073	
007	1,292	1,957					
800	2,153	3,075	10%	016	2,099	2,999	
009	1,356	2,055	10%	017	2,099	2,999	
010	1,356	2,055	10%	018	1,238	1,876	5%

SECOND



SANJAY PURI ARCHITECTS PVT. LTD.

OFFICE	COVERED Area (Sq. Ft.)	SUPER AREA (Sq. Ft.)	PLC	OFFICE	COVERED Area (Sq. Ft.)	SUPER AREA (Sq. Ft.)	PLC
001	775	1,174	5%	011	1,356	2,055	
002	775	1,174		012	10,172	13,384	15%
003	710	1,076		013	4,844	6,728	15%
004	710	1,076		014	1,238	1,876	5%
005	710	1,076					
006	818	1,239					
007	1,399	2,120					
800	2,260	3,229					
009	1,356	2,055					
010	1,356	2,055					



ТОШЕН

DIMENSIONS IN METERS UNLESS SPECIFIED

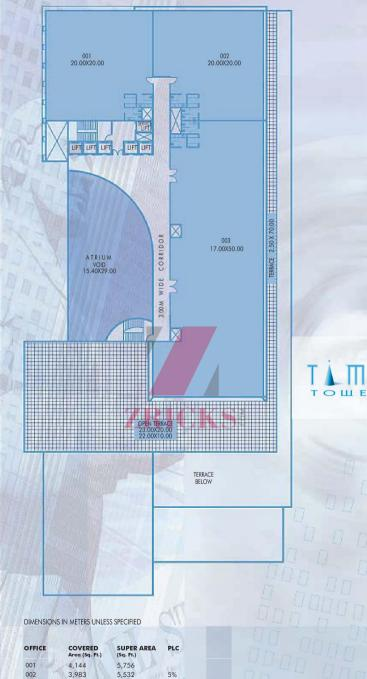
7.1.1.1.1.1.1.1.1.								
OFFICE	COVERED Area (Sq. Ft.)	SUPER AREA (Sq. Ft.)	PLC	OFFICE	COVERED Area (Sq. Ft.)	SUPER AREA (Sq. Ft.)	PLC	
001	775	1,174	5%	011	1,238	1,876	5%	
002	775	1,174						
003	710	1,076						
004	710	1,076						
005	710	1,076						
006	818	1,239						
007	1,399	2,120						
008	9,149	12,039						
009	6,889	9,309	15%					
010	5,274	7,326	-51					

FOURTH E



SANJAY PURI ARCHITECTS PVT. LTD.

OFFICE	COVERED Area (Sq. Ft.)	SUPER AREA (Sq. Ft.)	PLC	OFFICE	COVERED Area (Sq. Ft.)	SUPER AREA (Sq. Ft.)	PLC
001	775	1,174	5%	011	1,238	1,876	5%
002	775	1,174					
003	775	1,174					
004	775	1,174					
005	775	1,174					
006	592	897	10%				
007	1,130	1,712	10%				
008	7,965	10,764	10%				
009	4,413	6,130	15%				
010	4,844	6,728					




в

COVERED Area (Sq. Ft.)	SUPER AREA (Sq. Ft.)	PLC
4,144	5,756	
3,983	5,532	5%
9,365	12,322	20%
	Area (Sq. Ft.) 4,144 3,983	Area (Sq. Ft.) (Sq. Ft.) 4,144 5,756 3,983 5,532

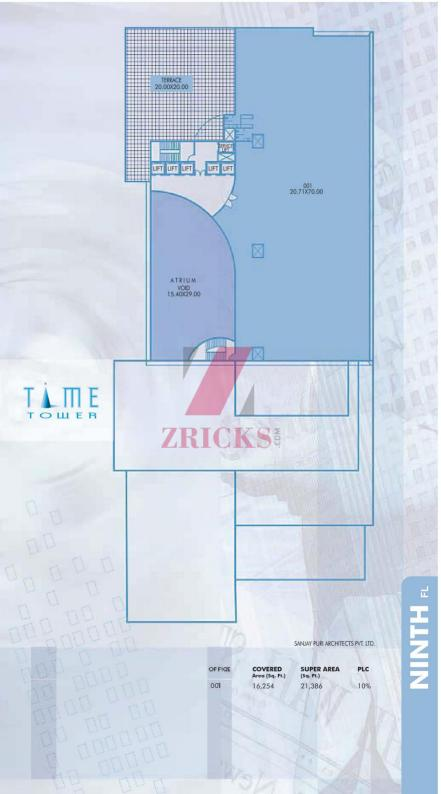


SEVENTH **IL**



EIGHTH R

ШΕВ





DIMENSIONS IN METERS UNLESS SPECIFIED

O PFIGE	COVERED Area (Sq. Ft.)	SUPER AREA (Sq. Ft.)	PLC	OFFICE	COVERED Area (Sq. Ft.)	SUPER AREA (Sq. Ft.)	PLC
001	4,629	6,429		011	2,207	3,152	50%
002	2,153	3,075		012	2,099	2,999	50%
003	2,153	3,075		013	2,099	2,999	50%
004	2,153	3,075		014	3,983	5,532	5%
005	2,153	3,075					
006	2,153	3,075					
007	2,153	3,075					
008	2,314	3,306	50%				
009	2,314	3,306	50%				
010	2.314	3,306	50%				

GROUND

